Reliability Engineering: "Engineering for Product Reliability"

PLOT Showcase 2017, Evoluon Eindhoven 21 November 2017

Erik Veninga

V2i Vors to Innovate

erik.veninga@v2i.nl

Contents

V2i <u>Vors to Innovate</u>

- Reliability, Basic Concept
- Understanding Variation
- Reliability in Design
- Reliability Testing
- Benchmark Practices
 - Further reading

Erik Veninga

- Consultant and owner at V2i (Vors to Innovate): consulting and services on Systematic Innovation, Materials Performance, Product Reliability and Process Improvement
- Board member PLOT-FHI and chairman Reliability work group (theme: Physics of Failure)
- Background: Mechanical Eng., Industrial Eng., Electronics Industry (10 yrs.) and Applied Research (18 yrs.)
- ASQ Certified Reliability Engineer (CRE), Quality Engineer (CQE) and Six Sigma Black Belt (CSSBB)

V2i Vors to Innovate

Reliability

"Betrouwbaarheid is eigenschap van mensen, bij producten spreken we bij voorkeur over bedrijfszekerheid" [E.E. de Kluizenaar]

What is Reliability?

V2i <u>Vors to Innovate</u>

"The probability that an item can perform its intended function for a specified interval under stated conditions." [MIL-STD-721C, 1981]

To define (product) reliability one must address:

- 1) A probability of an item functioning as intended
- 2) An operational interval (time or cycles)

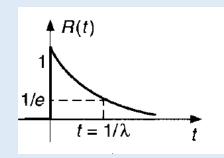
3) A definition of the operating environment

"Fitness for use" [J.M. Juran]

$$R(t) = e^{-\lambda t}$$

$$\lambda = \text{failure rate (constant)}$$

$$t = \text{time}$$



What is Reliability Engineering?

V2i Vors to Innovate

Contributing to the design objectives:

- 1) Determine feasibility of meeting design goals
- Understand the impacts on design performance (single point failures, key design parameters, predominant failure modes / mechanisms)
- 3) Use proper parts and apply correctly
- 4) Address all sources of components, materials etc.
- 5) Validate design

* Benchmarking Commercial Reliability Practices (1996). Rome, NY: Reliability Analysis Center.

Short Historical Perspective

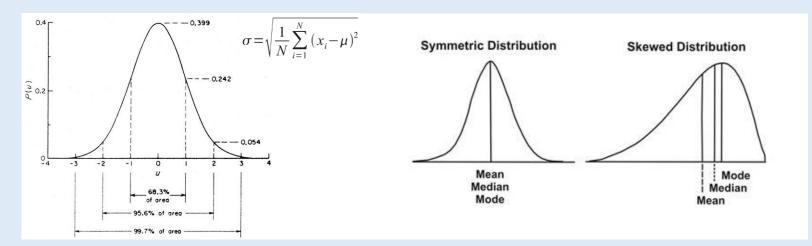
- Theory of probability (Pascal and Fermat, 17th century)
- Solving practical problems with probability and statistics (LaPlace, 19th Century)
- Development of (statistical) reliability tools (1940s, \rightarrow)
- Need for reliable electronics (WWII)
- Reliability Engineering as a discipline (1950s, \rightarrow)
- Wide use of analytical instrumentation and microscopic techniques like SEM (1980s , \rightarrow)
- Development of computer simulation methodologies and tools (2000, →)

Understanding Variation

"If I had to reduce my message to just a few words, I'd say it all had to do with reducing variation." [W. Edwards Deming]

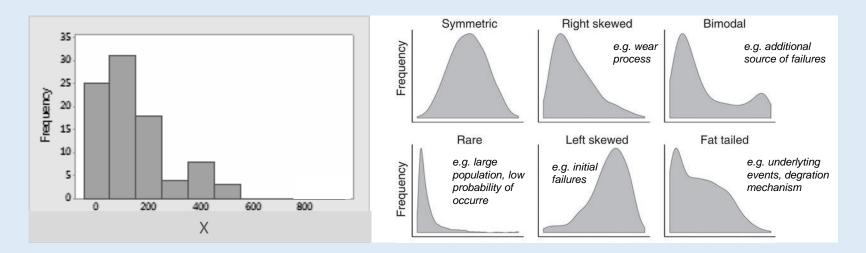
(Control of) Variation

- Definition: Variation is the dispersion or spread about a certain value. For example, the variation about the mean is called deviation
- Control of variation makes products predictable and ready for structural improvement (systematic reduction of losses and costs)



Exploring Lifetime Variation

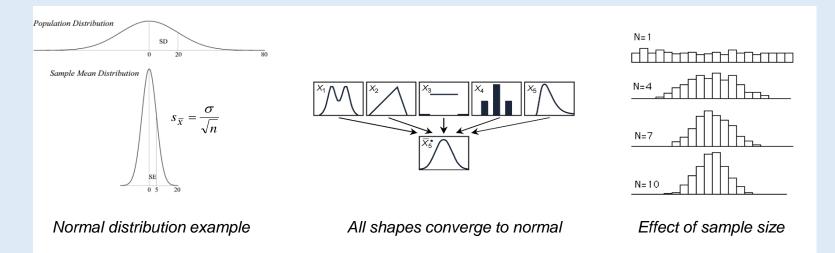
- Frequency Histogram (binary distribution) → Probability Density Functions (PDF)
- Approach: 1) X-axis range: difference between the largest and smallest data values, 2) Number of bins: k=√n and 3) fitting / testing curves → Analysis!



Central Limit Theorem

V2i Vors to Innovate

 <u>Statement</u>: Sample means (X) will be more normally distributed around the population mean (μ) than individual values. The distribution of sample means approaches normal regardless of the shape of the parent population.

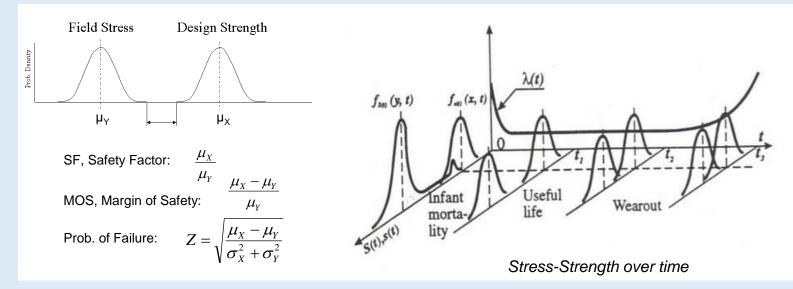


"Central Limit Theorem is the underlying reason why control charts work"

Stress-Strength Analysis (I)

V2i Vors to Innovate

- A part fails when the applied stress exceeds the strength of the part. Understanding operational conditions, product performance and the statistics is crucial.
- Possible strategies: increasing design margins, reducing product strength variation, changing specifications



erik.veninga@v2i.nl

Stress-Strength Analysis (II)

V2i Vors to Innovate

 <u>Example</u>: the stress distribution of a high-power LED has a mean stress of 1,0 W with a standard deviation of 0,2 W. The device is designed to handle 2,5 W with a standard deviation of 0,3 W. Question: Determine the probability of failure (assuming normal distributions):

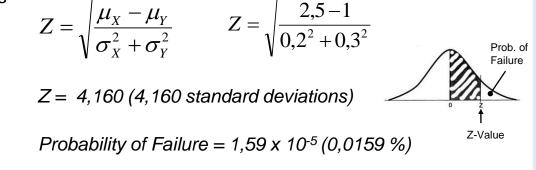
Approach: calulate Z value of stressstrength interference distribution

 $\mu_{\rm Y}$

Design Strength

 μ_X

Field Stress

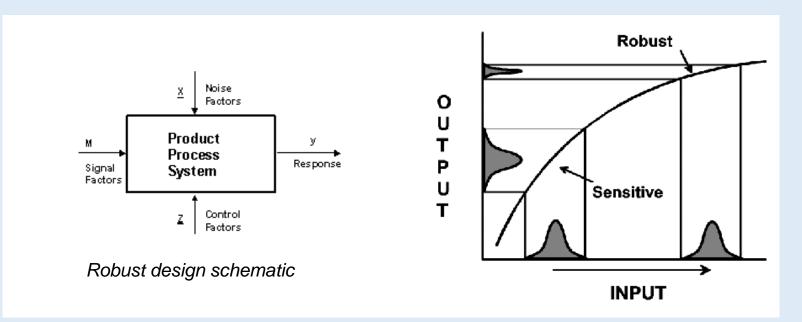


Prob. Density

Robust Design

V2i Vors to Innovate

 <u>Principle</u>: Robust design is making the product performance insensitive to input variations (including possible interaction effects and noise factors)

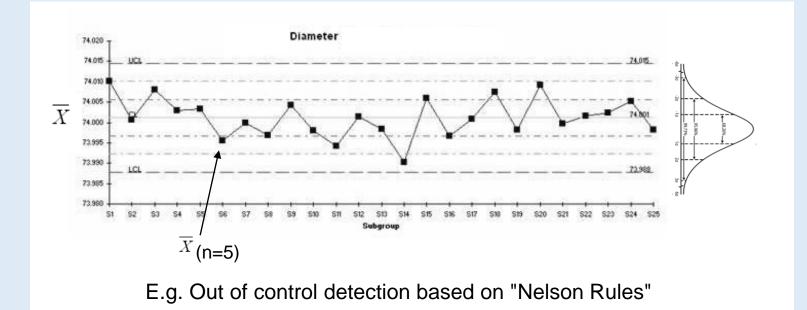


E.g. Roy, R., "A Primer on the Taguchi method, Second edition", 978-0872638648, 2010

Controlling CtR Parameters

V2i Vors to Innovate

 Statistical Process Control (SPC) on parameters which are Critical to Reliability (CtR)



Note: Control means "beheersen" rather than "Controleren"

erik.veninga@v2i.nl

Reliability in Design

"Design for Reliability (DfR) is a process for ensuring the reliability of a product or system during the design stage before physical prototype." [DfR Solutions]

Approaches in Design

V2i Vors to Innovate

• Reliability growth v Design for Reliability

Reliability Growth *	Design for Reliability						
"The only way to improve (grow)	"Improving designs based on design						
reliability is to find and fix failure	rules and knowlegde about failure						
modes"	behaviour"						
"The only way to find a hidden failure modes is to stress it"	"The use of early design evalutions and modelling / simulation tools should prevent designing in failures"						
"Raising the level of appropriate stress is the only way to accelerate this process"	"Continuously learning and updating the knowledge system is the way to systematically improve designs and accelerate the design process"						

* Crowe, D., Feinberg, A., "Design for Reliability", CRC Press, ISBN-13: 978-0849311116, 2001.

Failure Mode & Effect Analysis (FMEA)

V2i Vors to Innovate

• Single most important reliability tool: 1) Identifying, 2) scoring and 3) managing potential failure modes

sic format:	Potential Failure Modes and Effects Analysis																
	System																
	Subsystem																
		ber															
	Designer																
	item/ Function	Potential Failure Modes	Failure Mode Effects	S E V	Potential Failure Causes	Р. F	Current Controls	D E T	R P N		Owner/ Target Date	Actions Taken	SEV 2	P F 2	D E T 2	R P N 2	
			· ·														
																_	

Risk Priority Number (RPN) = Severity x Occurrence x Detectability

Bas

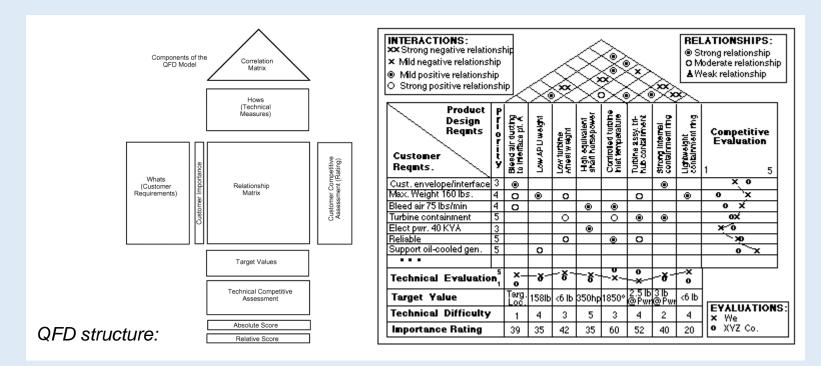
Crucial to Succes of FMEA

- Input based on customer requirements (e.g. VOC → QFD → FMEA)
- Analysis based on products functions
- Cross-functional teams
- Continuous action follow-up / revising throughout the design phases

(The best) Preparation for an FMEA (I)

V2i Vors to Innovate

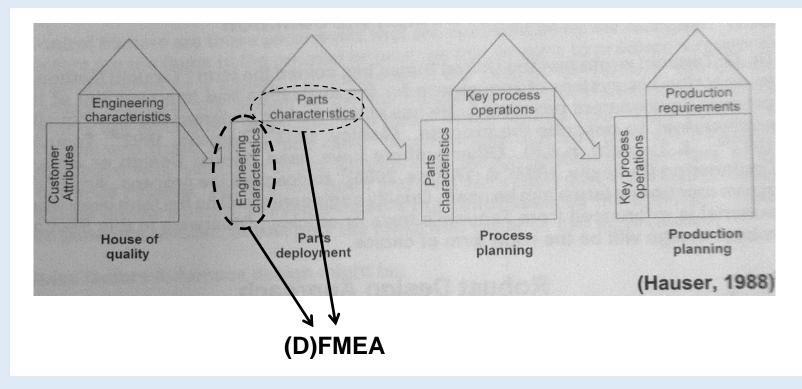
 Quality Function Deployment (QFD) "House of Quality": Translating the Voice of the Customer (VOC) into design requirements and ultimately reliable products



(The best) Preparation for an FMEA (II)

V2i Vors to Innovate

 Linked Houses of Quality: from VOC to functions and parts



V2i Vors to Innovate

Reliability Testing

Testen is een middel, nooit een doel" [J. Geerse]

(Reliability) Testing

V2i <u>Vors to Innovate</u>

Reasons for (reliability) testing:

- Identify weaknesses in parts / designs
- Monitor reliability growth over time
- Find dominant failure modes / mechanisms
- Predict lifetime based on accelerated testing
- Determine safety margin in design
- Determine if systems meets requirements
- Acceptance testing
- Environmental Stress Screening
- Burn-in Testing

Benchmarking Reliability Practices*

V2i Vors to Innovate

The three major benchmarks of reliability practices are:

- 1) **Completely analyse all failures**, regardless of when or where they occur in development, to identify the root cause of failure and determine the necessary corrective action, including redesign and revision of analytical tools.
- 2) Avoid dedicated reliability demonstration testing. If required, demonstrations should focus on new components or assemblies, or the integration of old items in a new way. Emphasise engineering development testing to understand and validate the design process and models. Accelerated testing should be used to age high reliability items and to identify their failure mechanisms.
- 3) Assign responsibility for reliability to a product development team. Give the team the authority to determine the reliability requirements and to select the design, analysis, test and manufacturing activities needed to achieve that reliability.

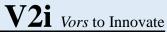
* Benchmarking Commercial Reliability Practices (1996). Rome, NY: Reliability Analysis Center.

Further reading

• Crowe, D., Feinberg, A., "Design for Reliability", CRC Press, ISBN-13: 978-0849311116, 2001.

- Nelson, W., "Accelerated Testing: Statistical Models, Test Plans and Data Analysis", Wiley, New York. ISBN-13: 978-0-471-69736-7, 1990.
- CRE Primer, the 4th edition, Quality Council of Indiana, October, 2009.
- Bhote, K., Bhote, A., "World Class Reliability: Using Multiple Environment Overstress Tests to Make it Happen", ISBN-13: 978-0814407929, 2006.
- O'Connor, P., Kleyner, A., "Practical Reliability Engineering, 5th Edition", ISBN-13: 978-0-470-97982-2, 2012.
- Hobbs, G.,K., "Accelerated Reliability Engineering: HALT and HASS", Wiley, ISBN-13: 978-0471979661, 2000.
- MIL-HDBK-338B, "Electronic Reliability Design Handbook", 1998.
- *MIL-HDBK-217F, "Reliability Prediction of Electronic Equipment", 1995.*
- MIL-STD-883J, "Test Methods and Procedures for Microelectronics", 2013.

erik.veninga@v2i.nl



Thank you for your Attention

erik.veninga@v2i.nl

25

V2i Vors to Innovate

Erik Veninga | V2i - *Vors* to Innovate Hoogeind Industrial Estate Zuiddijk 9, 5705 CS Helmond The Netherlands E-mail: erik.veninga@v2i.nl Tel: +31(0)6 51531740